CLEAR TV

Software Installation Guide for Amazon FireTV Stick



Table of Contents

Introduction	3
Downloading	3
Login	
OPTIONAL - Connect VPN (Virtual Private Network)	
OPTIONAL - Refresh DNS (Domain Name System)	
Home Screen	
Live TV	
Movies	
MOVIE INFO	
Series	24
View Full EPG (Electronic Program Guide)	28
Catch Up	29
Multiscreen	31
Settings	32
Parental Control	32
Stream Format	3

Time Format	34
EPG Time Shift	34
Automation	35
Player Selection	35
Built-in Player Settings	
ADD PLAYER	37
Multi-Screen Settings	37
SPEED TEST	38
Notifications	39
Recordings	39
Account Info	40
Conclusion	4 1
Contact Us	

Introduction

Clear TV is the world's largest and most reliable IPTV/OTT streaming platform, delivering nearly 3000 TB in streaming content per month to thousands of customers around the globe.

A simple user interface and an extensive collection of HD channels offer us the most satisfactory IPTV service in the USA, Canada, Latin America, and the UK. We broadcast thousands of live channels to stream premium HD content. Our existing customers praise the quality of the content we deliver through our IPTV service.

Clear TV lets you watch TV anywhere. We all know how annoying it could be when you want to download an app, software, or program and you can't seem to find it on your Amazon firestick options. Hence, we made this guide to assist you in downloading and navigating through Clear TV for Amazon Fire TV Stick with ease.

Downloading

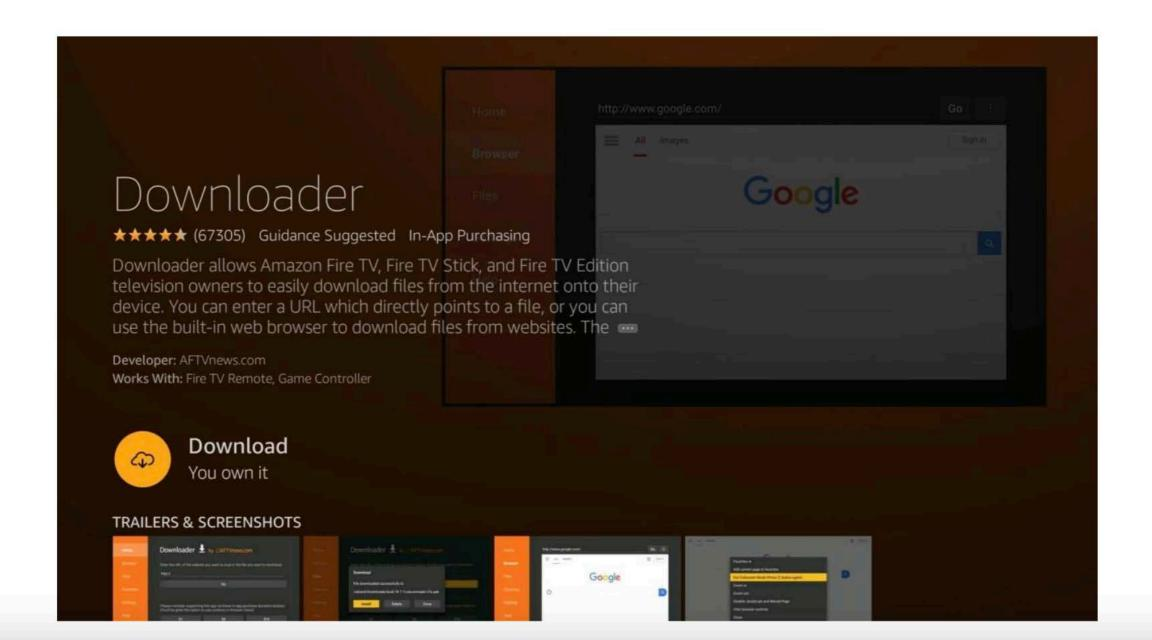
Installing apps that are not available in the Amazon Appstore, also known as sideloading apps, on Amazon Fire TV devices varies slightly depending on the model you are using. This guide covers how to sideload the Clear TV APK on all models, including Fire TV boxes, Firestick, Fire TV Cubes, Fire TV Edition televisions, the new 2020 Fire TV Stick 3, and Fire TV Stick Lite.

Fire TV stick.

Here are quick and easy steps to Download and Install Clear TV on your Amazon

STEP 1: Install Downloader App

Search for and install the Downloader App from the Amazon Appstore. Once the app is installed, please do **NOT** open it yet.



Home

Browser

Files

Favorites

Settings

Help

Downloader 🕹 by 🛎 AFT Vnews.com

Quick Start Guide

- Home: Download files by entering URL on Home screen
- · Browser: Load and browse webpages.
- · Files: Open and delete downloaded files.
- · Favorites: Save and manage frequently visited URLs.
- · Settings: Set browser and downloading options.
- · Help: Detailed user manual for all features & options.

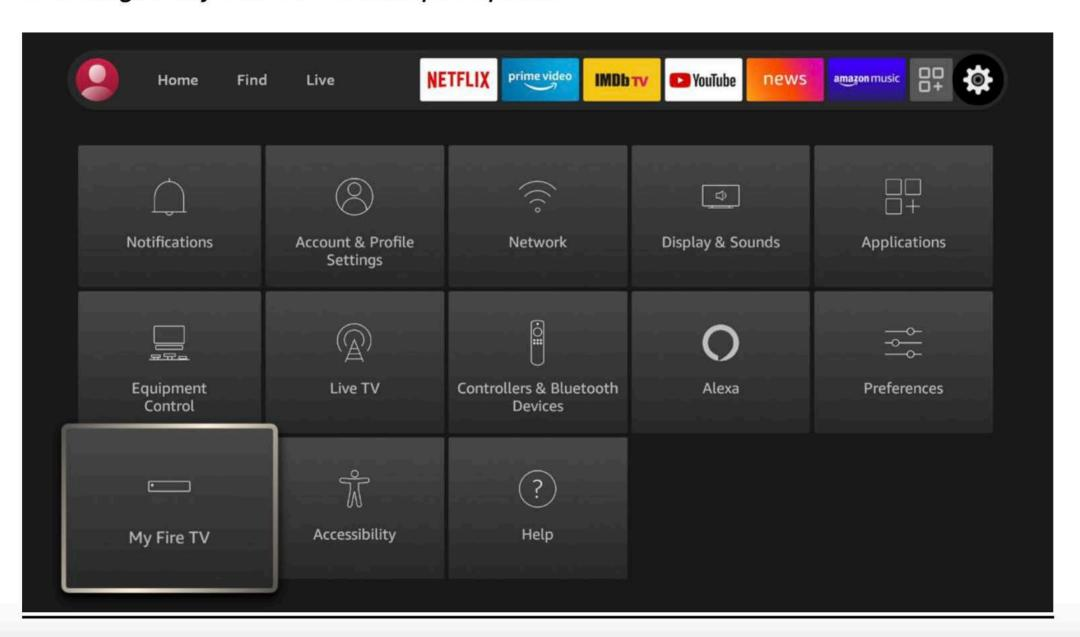
Downloader is 100% free and relies on your donations to keep it available. Please consider donating if you enjoy the app and want to keep it available.

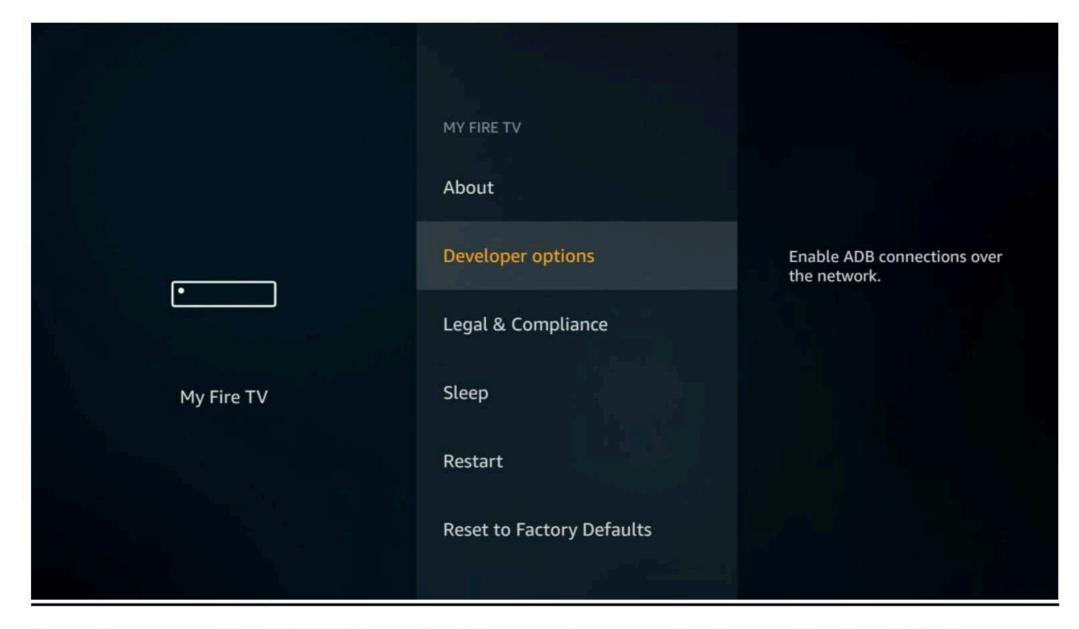
OK

e donation buttons:

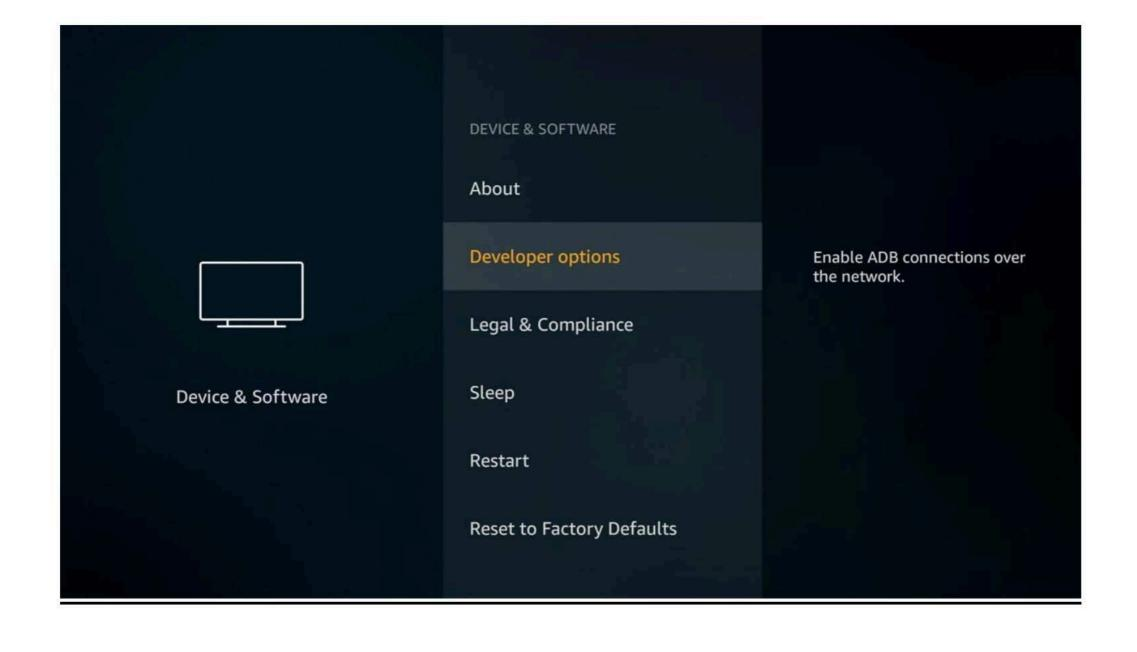
\$10

STEP 2: Go to Developer Options in Settings. Now that Downloader is installed, and you haven't launched it yet, you need to change a setting on your device. If you have any Fire TV box, Fire TV Stick, Fire TV Stick 4K, or Fire TV Cube, navigate to Settings > My Fire TV > Developer Options



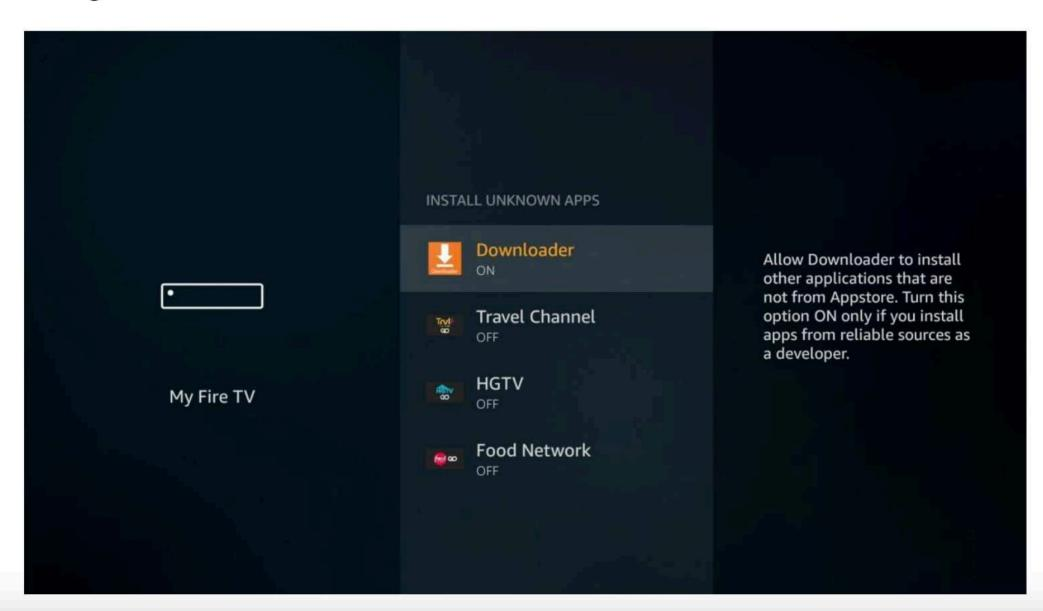


If you have any Fire TV Edition television, navigate to Settings > Device & Software > Developer Options

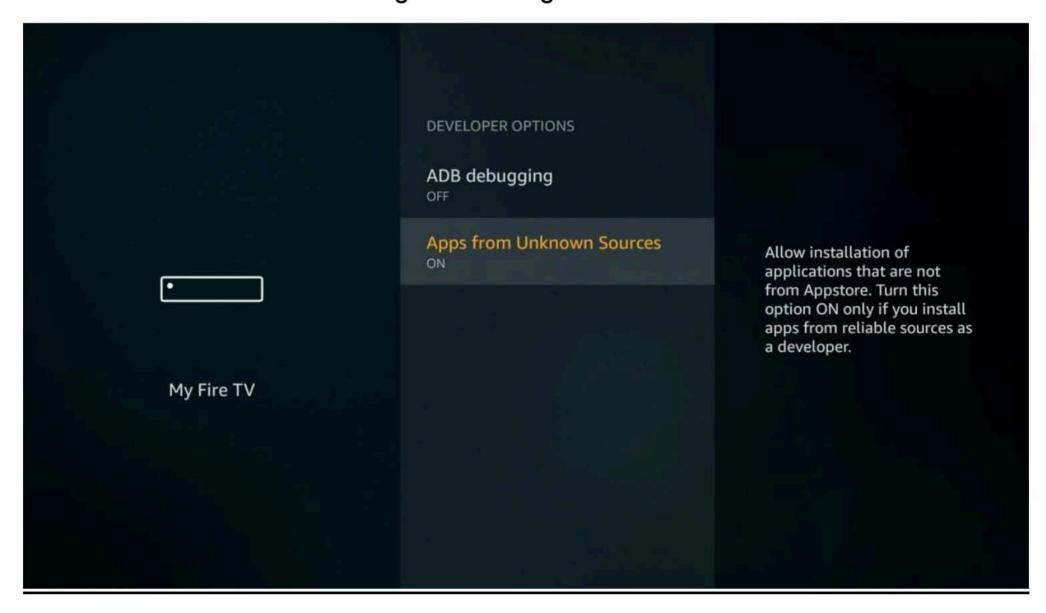


STEP 3: Enable Apps from Unknown Sources

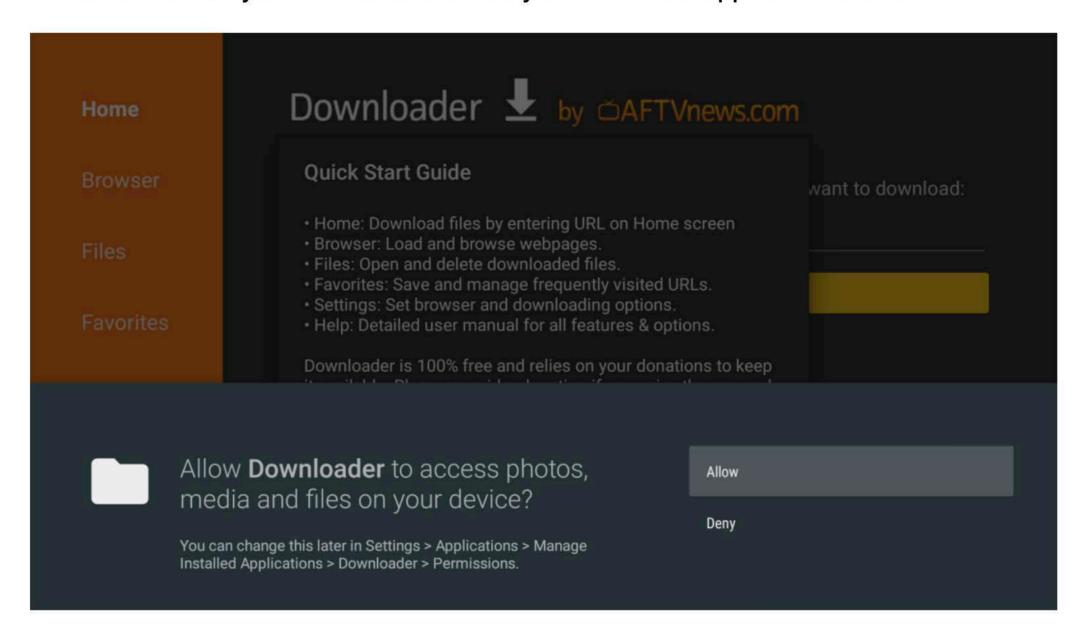
If you have a Fire TV Cube 2nd Gen, Fire TV Stick 3rd Gen, Fire TV Stick Lite, Fire TV Edition televisions by Grundig & JVC, or 2020 Fire TV Edition televisions by Toshiba & Insignia, select the *'Install unknown apps* option,' scroll to *Downloader*, and change its setting to "ON".



If you have a Fire OS 5 or Fire OS 6 device, including all other devices, select *Apps from Unknown Sources* to change the setting to *ON*.

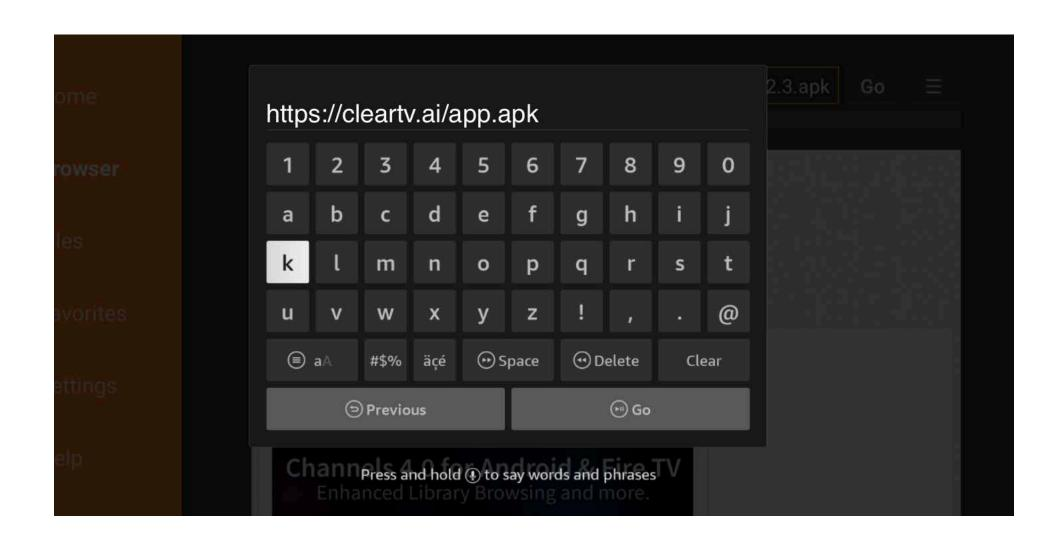


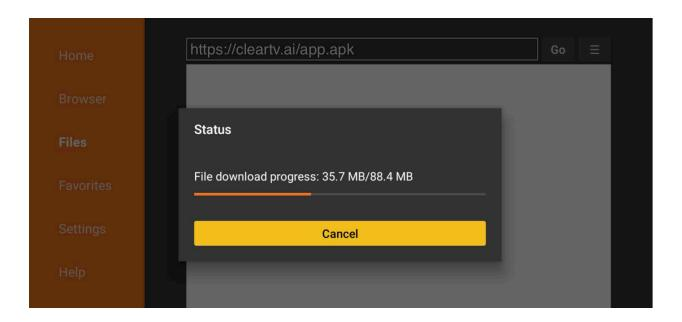
Now, go to your list of apps on the Fire TV Home screen and open the Downloader app. If you have a Fire OS 6 or Fire OS 7 device, you will be asked to allow Downloader access to files on your device as soon as you launch the app. Select *Allow*.



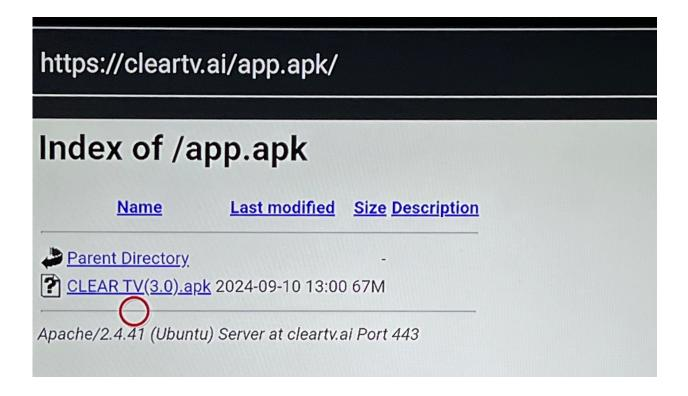
STEP 5: Enter URL and Download the Clear TV APK file

Enter the Clear TV URL to sideload the Clear TV APK and select the *Go* button. https://cleartv.ai/app.apk Because the URL is direct to the APK file, the file will begin to download. Use the circular UP/DOWN/LEFT/RIGHT buttons to find or enter the download link and click it by using the center select button on your remote.





If this page shows up during the download process, please click on the link that says CLEAR TV(3.0).apk



STEP 6: Install Clear TV APK

After the APK file downloads, you will be asked to install the app. Press Down and Right on the remote a few times until the *Install* button is highlighted. Press the center Select button on the remote to begin installing the app and select *Done* when it's finished installing.



Clear TV

Do you want to install this application? It does not require any special access.

STEP 7: Open the Sideloaded Clear TV App

You're done and you can now launch the Clear TV app. To do so, go to your list of apps by pressing the home button on your remote control and selecting the *Apps* option. You will see the Clear TV app, go ahead and select it.

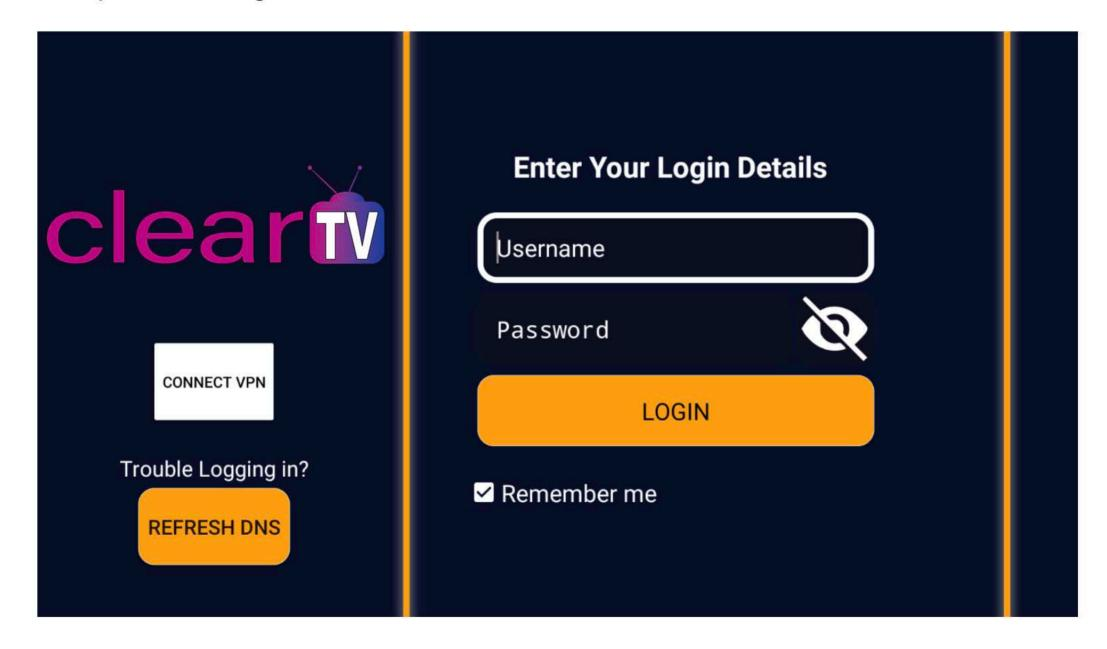
The two options that you can set before logging in to the platform are as follows:

- Connect VPN
- Refresh DNS

OPTIONAL - Connect VPN (Virtual Private Network)

Our VPN option is a great choice when for example your ISP is preventing you to watch IPTV. Using this option will allow you establish an encrypted connection from your internet to our Platform bypassing ISP restrictions. We don't recommend using a VPN connection if you don't face connectivity issues to our platform. If you don't face any connectivity issues, please go to Page 16.

1. Tap the following button to connect to a VPN.



2. Tap the (+) button to add a new profile.

3. There are two 2 ways to add your VPN certificate file:

URL Use this option if you would like to add the certificate file via inserting your certificate

FILE
Use this option if you would like to locate your certificate file from the internal storage of your mobile device. Tap the BROWSE button to locate the file.

URL. Tap the **IMPORT** button once done.

OPTIONAL - Refresh DNS (Domain Name System)

Clearing your DNS will help you to avoid any problems with internet connectivity and security.

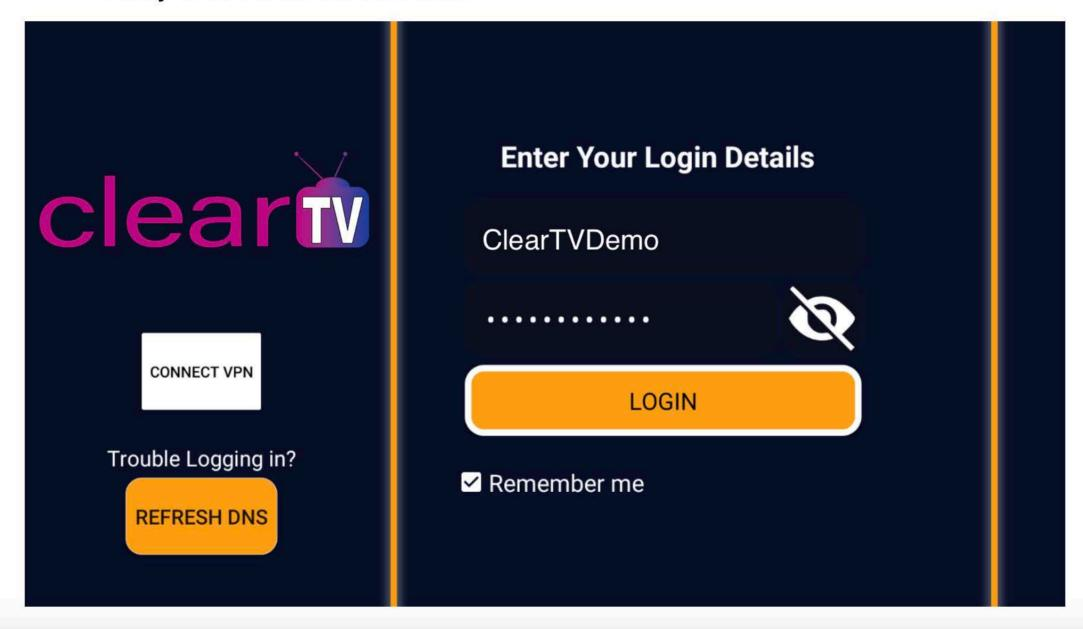
You can use this option if the IP addresses or other cached information is causing trouble for logging in, as well as refreshing it so that everything works smoothly again!

1. Tap the following button to refresh DNS.

2. Enter log-in details by typing in your username and password details provided to you after the purchase.

3. Login

 After you have registered and created an account on our website, you are now ready to use it for the first time.



Immediately after login, a white screen appears saying 'Please wait, while we are getting things ready for the first time' and 'Downloading Channels, Movies and Series'.



After the channels, movies and series have downloaded, then the TV Guide also downloads.



Please wait, while we are getting things ready for the first time

Downloading TV Guide

After that it takes you directly to the home screen.

Home Screen

Options available for your perusal and entertainment include Live TV, movies, series, catch-up, multi-screen, and settings.



11:47 September 22,2021










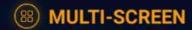















Subscription Expiration: October 21, 2021

The application consists of the following buttons and information:

- Date And Time
- Notifications
- Account Info
- Recordings
- Settings
 - Logout
- Live TV
 - **Movies**
- Series
- Install EPG
- Multi-screen
- Catch up
- Subscription Expiration

Live TV

Enjoy 18,000+ Live TV channels online with Clear TV in HD. Watch your favorite TV shows, news, and sports channels. To stream and watch a channel, tap on the desired channel category.

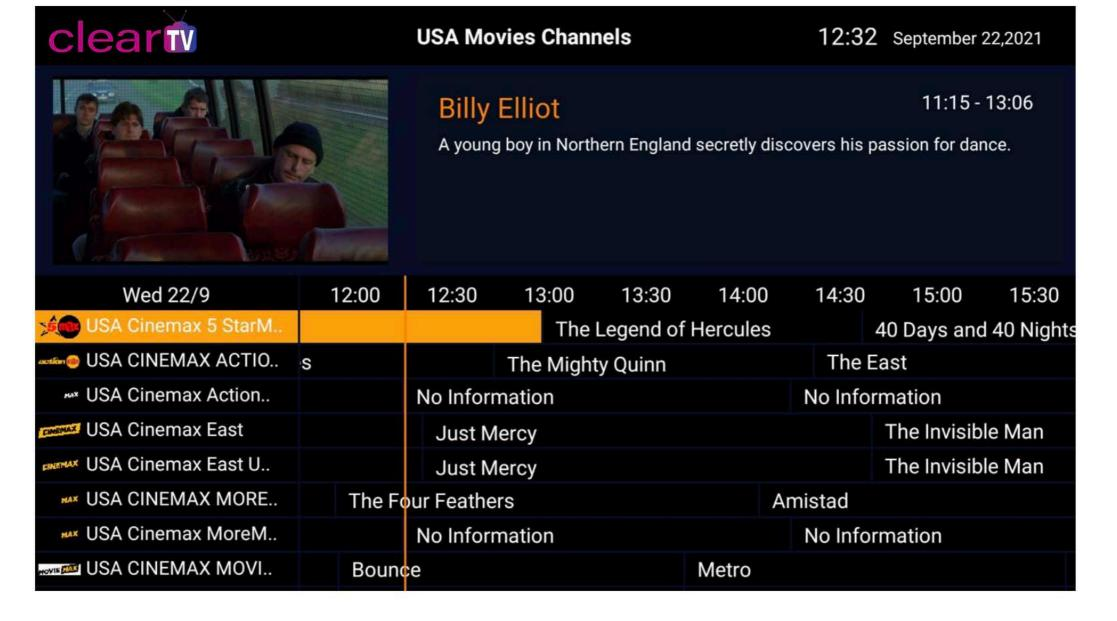


LIVE TV

Q



▶ ALL	20699 >	FAVOURITES	2	>
■ USA News	52 >	USA Movies Channels	74	>
▶ NetFlix Premium	16 >	USA Entertainment	236	>
■ USA Family & Kids	22 >	■ USA Documentary	7	>
USA Music	60 >	▶ Radio	60	>
USA Local Channels (Full List)	788 >	USA Local - ABC	166	>
■ USA Local - NBC	198 >	USA Local - CBS	142	>



The first channel on the list will automatically play by default.



To see the other options, tap the three dots button at the top of the video player.



Movies

Roomba TV users can select from and stream more than 60,000 movies at their fingertips. We have movies available for adults, teenagers, and kids of all ages.






Movies-New Releases


































Movie-Animation































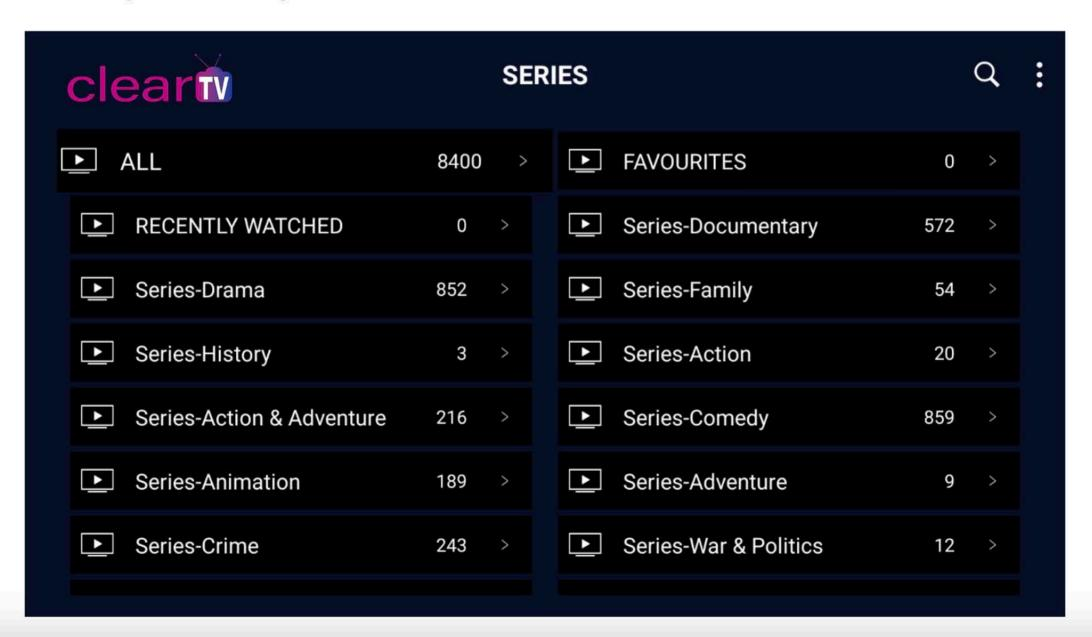
MOVIE INFO

The movie Information section is also available. This option allows you to select a movie and watch the trailer, view cast information, or add to your favorite.



Series

You can also watch your favorite binge-worthy and extremely addictive series and hit comedy specials from across genres such as comedy, drama, action, news, adventure, war and politics, reality shows, crime, animation, and so much more.





SERIES





▶ Series-Reality	590 >	Series-News	15	>
Series-Mystery	85 >	▶ Series-Kids	396	>
Series-Horror	5 >	▶ Series-Fantasy	2	>
Series-Western	24 >	▶ Series-Talk	70	>
Series-Sports Replays	>	▶ Series-Soap	17	>
Series-Sci-Fi & Fantasy	159 >	Series-Anime	284	>
Series-Classic	98 >	▶ Series-Fitness		>



Series-Sci-Fi & Fantasy
































Series-Reality

































SERIES INFO







Directed By: N/A

Release Date: 2015-10-26

Genre: Drama, Sci-Fi & Fantasy, Action & Adventure

Read more

Plot: Twenty-four-year-old Kara Zor-El, who was taken

in by the Danvers family when she was 13 after being sent away from Krypton, must learn to

Read more



Watch Trailer

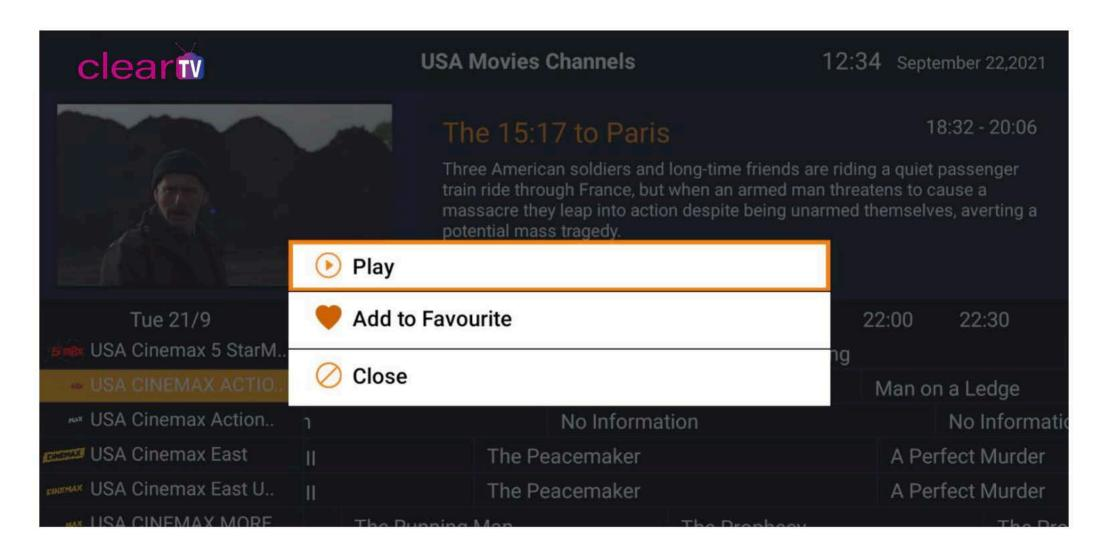
Episodes

Seasons

Add to Favourite

Add to Favorite

1. To save a channel and add to the favorites list, select a channel then click Add to Favorite.

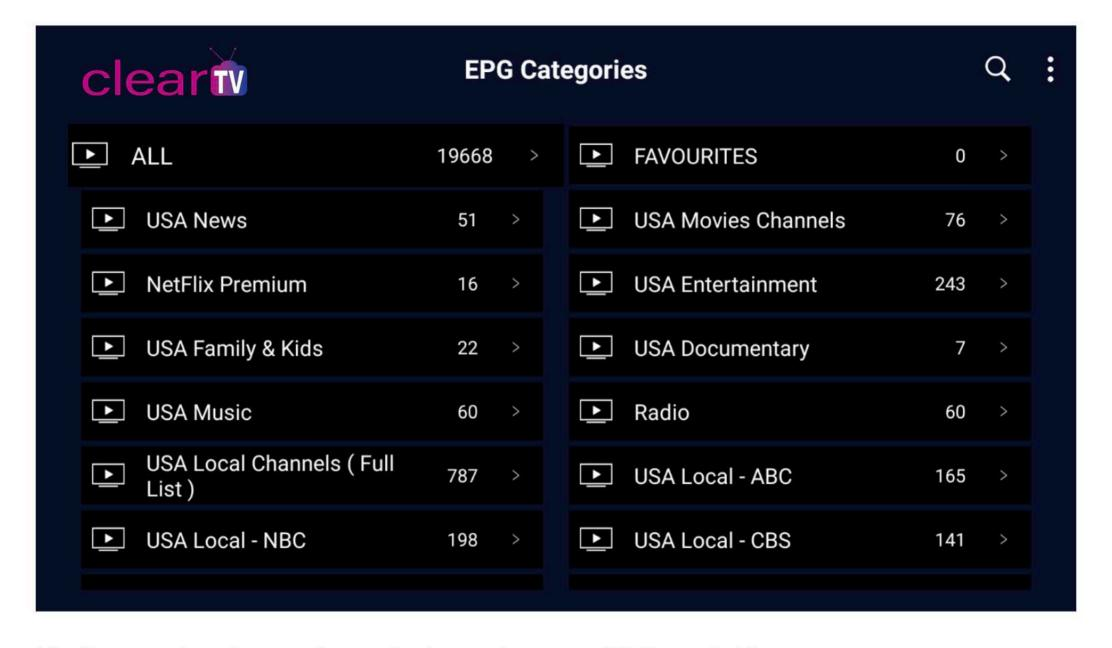


View Full EPG (Electronic Program Guide)

the EPG downloads. These are channels that have Electronic Program Guide's (EPG) .

If a channel has an EPG available, it will be displayed under the video player right after

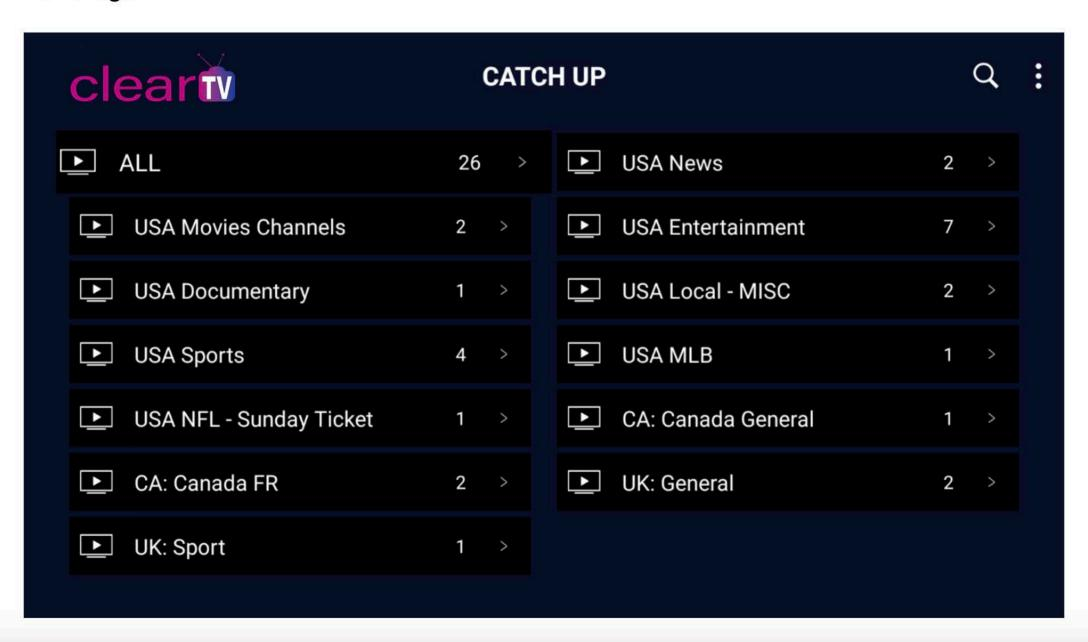
This option enables you to view the scheduling information for past, current, and upcoming TV programs for various channels.



Kindly note that Some channels do not have an EPG available.

Catch Up

Our catch-up option will ensure you never miss new episodes, live matches or breaking news again





2 1489

USA HBO 2 East UHD

Jurassic Park III

12:25 - 14:00



1491

USA HBO East

Darkest Hour

12:40 - 14:50

21 SEP 2021

22 SEP 2021

Laetitia

3 00:00 - 00:45

News of the World

O 00:45 - 02:45

Serenade

O 02:45 - 03:00


Real Sports With Bryant Gumbel


3 03:00 - 04:00

Level Playing Field

Multiscreen

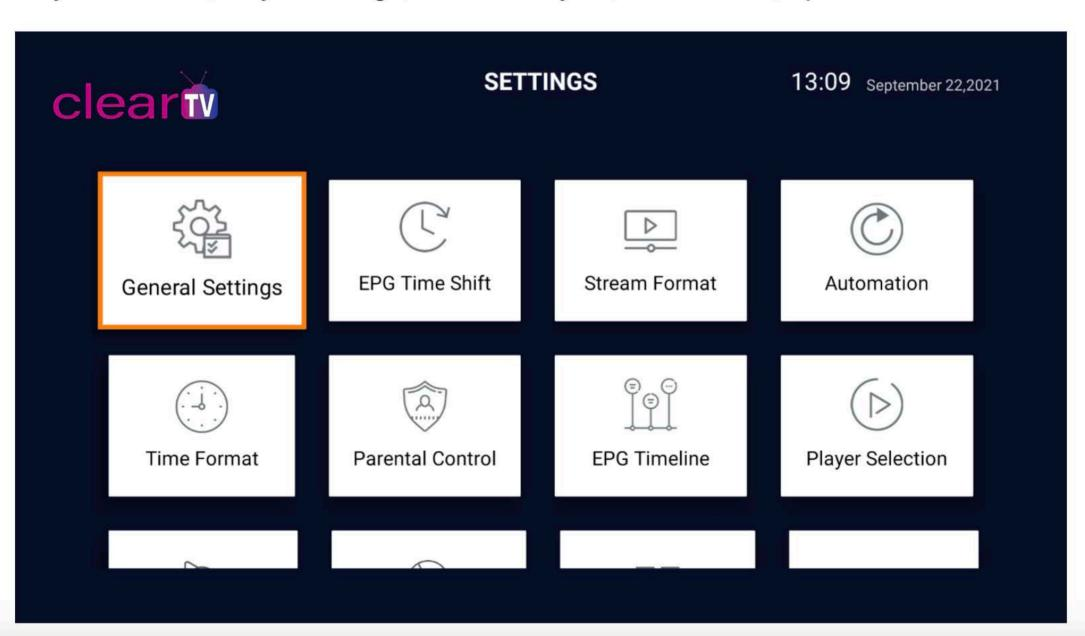
This feature allows you to watch multiple screens on your device AT THE SAME TIME. This means – You can watch up to four channels simultaneously on your TV using this feature





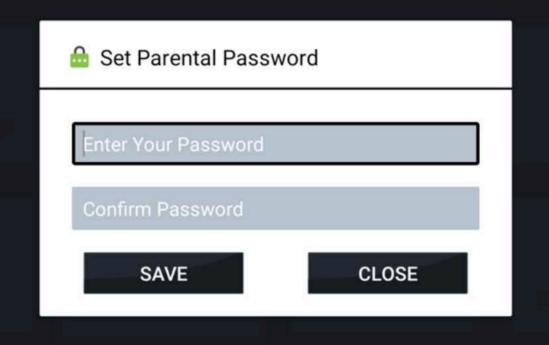
Settings

Here you will be presented with the following settings options: General settings, EPG Time Shift, parental control, stream format, time format, Automation, EPG Timeline, Player Selection, Player Settings, External Players, Multi Screen, Speed Test and VPN.



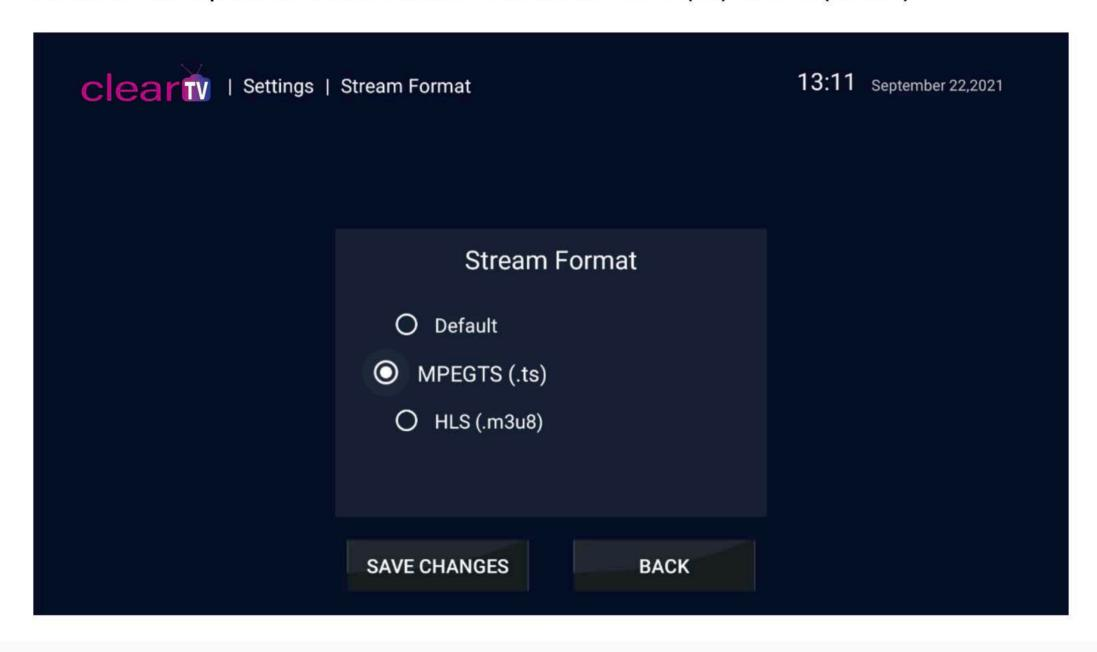
Parental Control: Allows you to set parental password to restrict access.





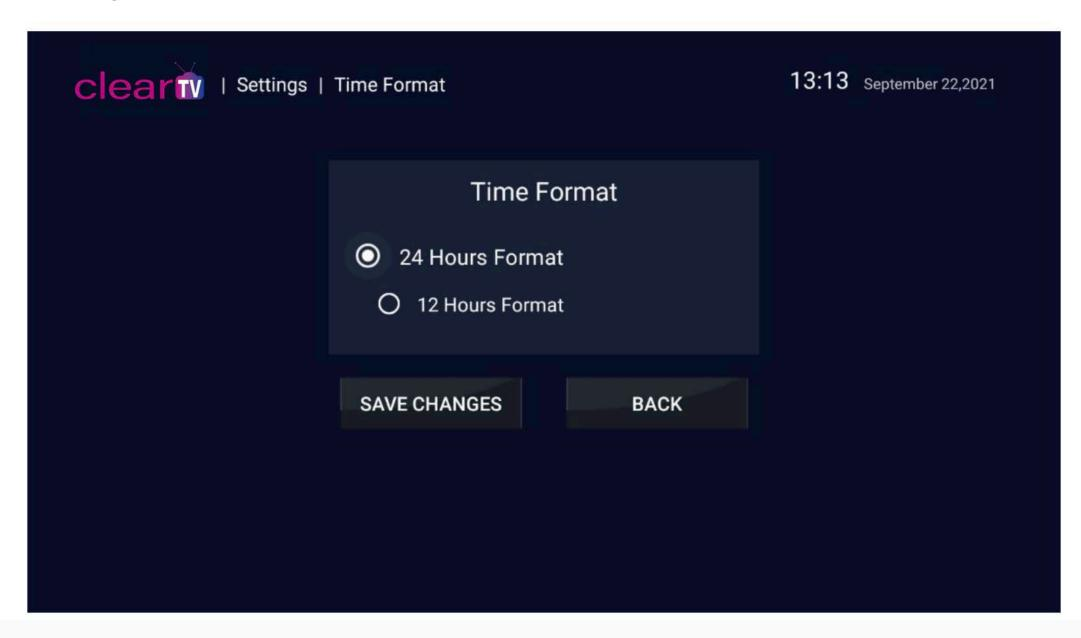
Stream Format

Provides the Option to choose either Default, MPEGTS(.ts) or HLS(.m3u8)

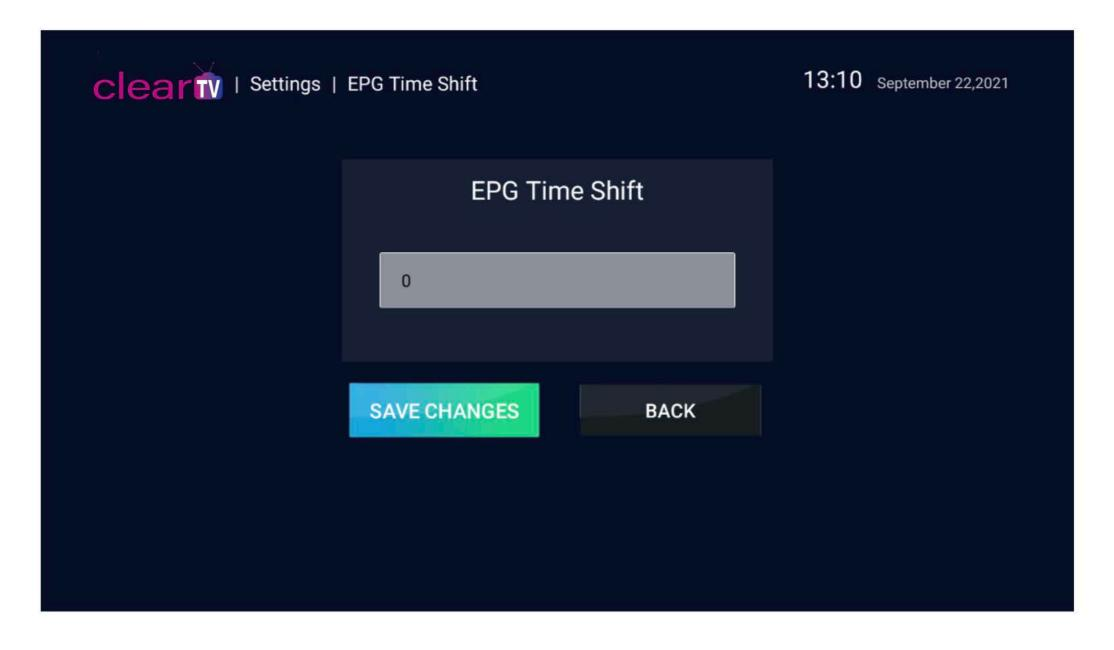


Time Format

Allows you select either the 24 Hour or 12 Hour clock Format

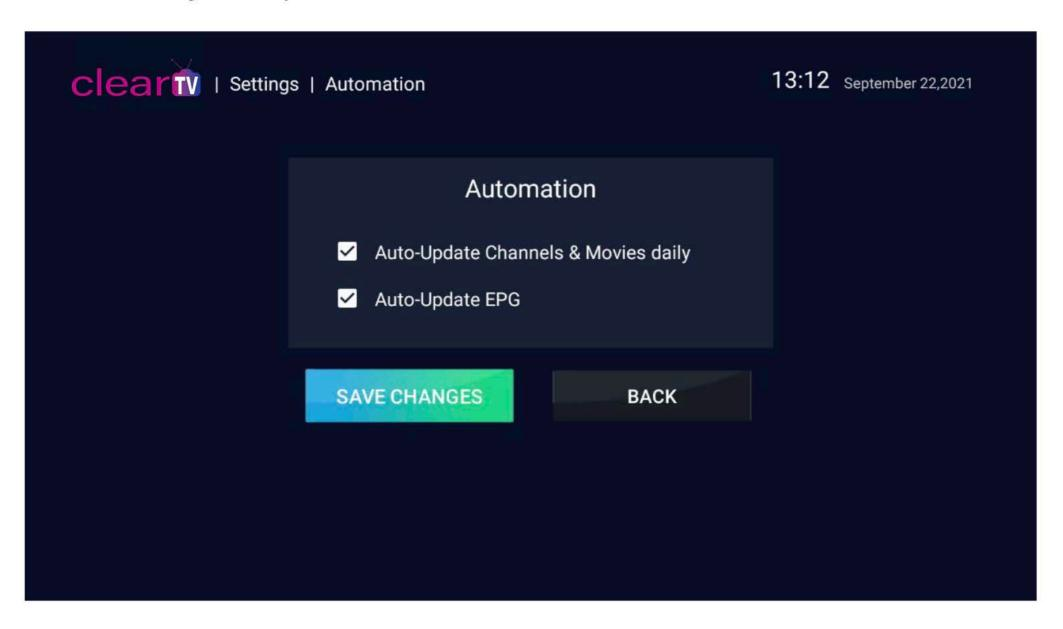


EPG Time Shift



Automation

Allows for daily auto update of channels, movies and EPG.



Player Selection: This allows the user to select their own media player of choice.





SELECT YOUR MEDIA PLAYER

LIVE Built-in Player

MOVIES Built-in Player

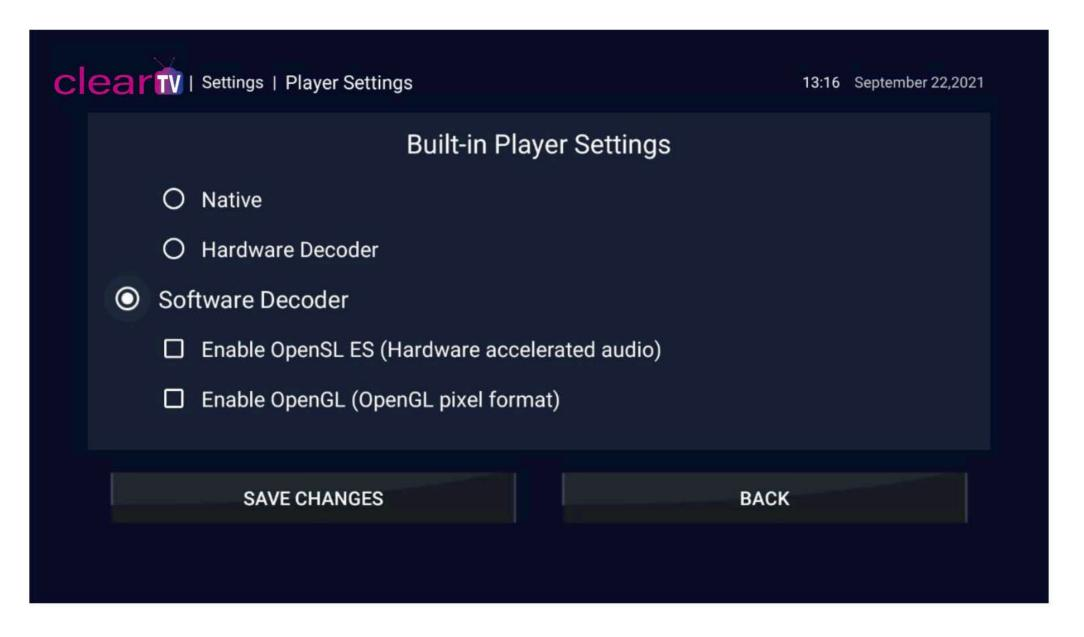
SERIES Built-in Player

CATCH UP Built-in Player

RECORDINGS Built-in Player

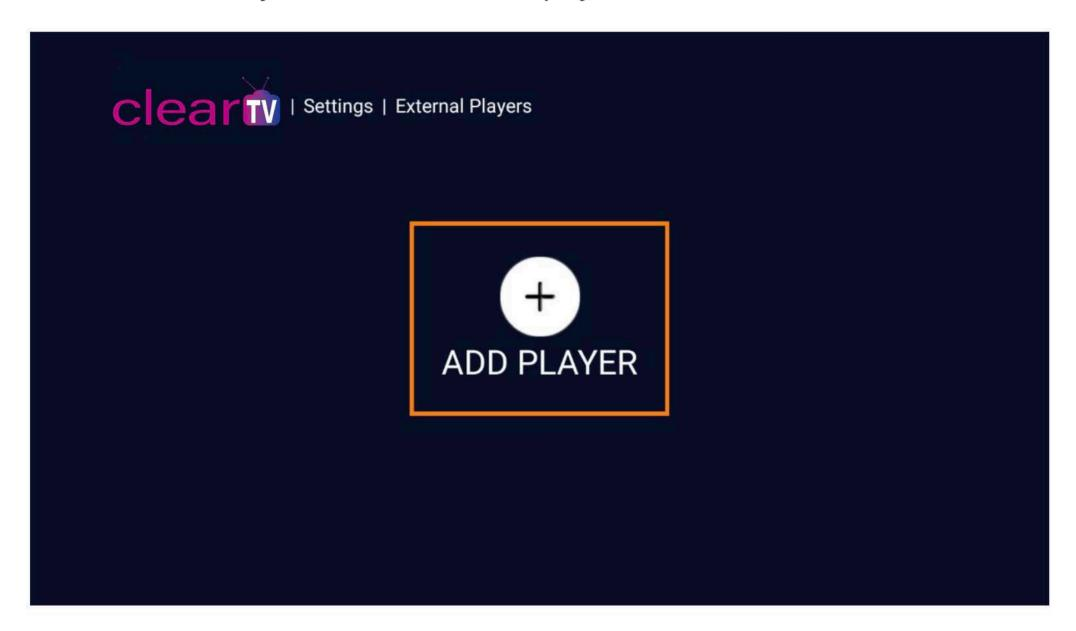
LIVE TV WITH GUIDE Built-in Player

Built-in Player Settings

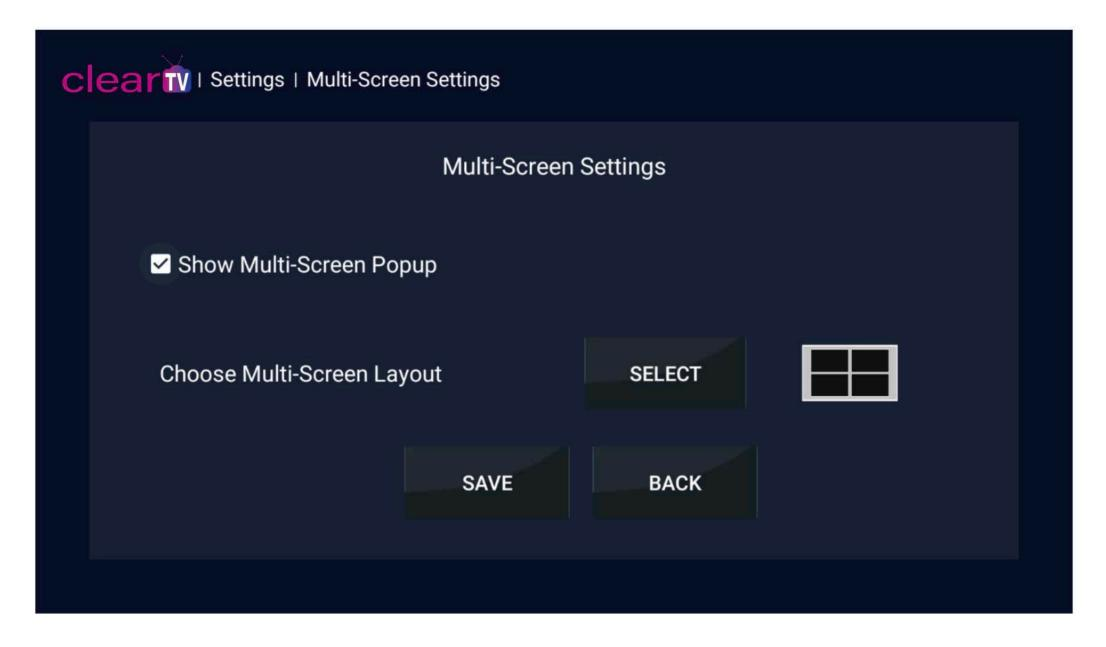


Add Player

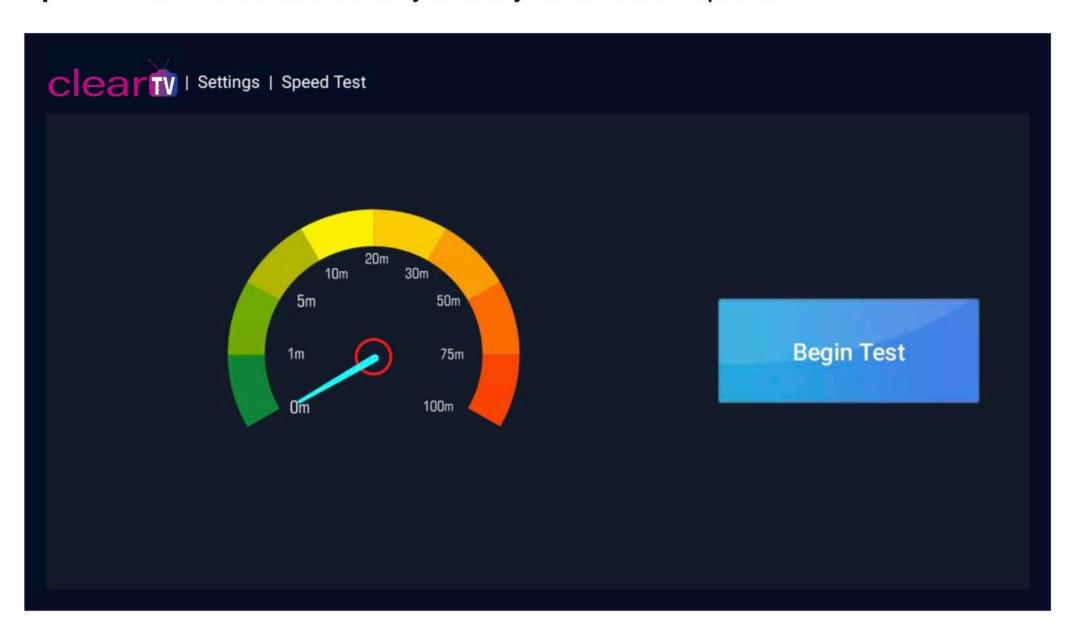
This feature allows you add external media players.



Multi-Screen Settings



Speed Test: This feature allows you test your download speed.



clearty | Settings | Speed Test

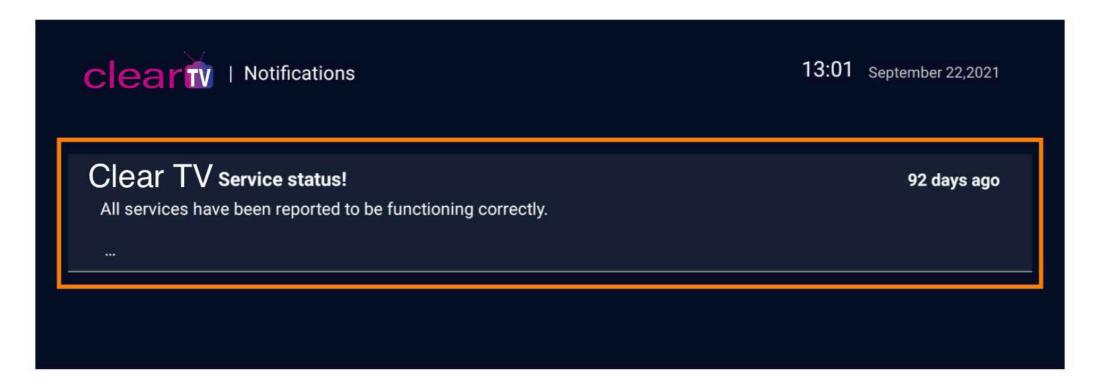


Host Location: Grand Anse [Distance: 137.22 km]

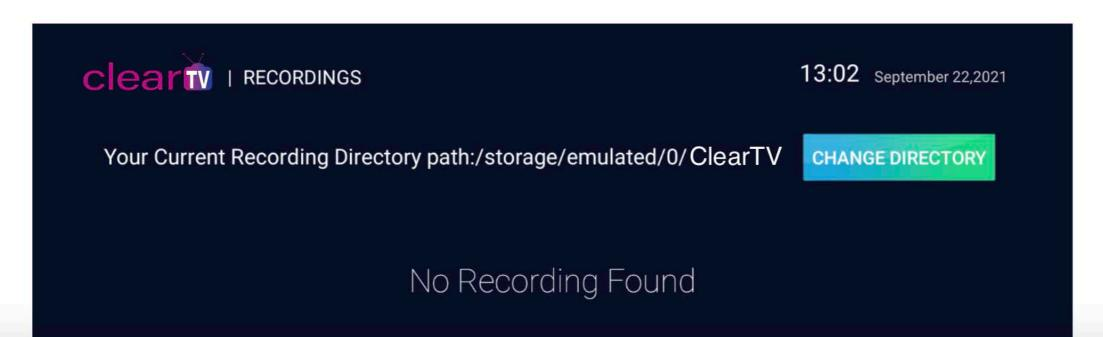


UPLOAD 0 MBPS

Notifications



Recordings



Account Info

You can review your Account/Subscription info.

- Username This tells you your Username
- Account Status This lets you know your Account Status. That is if you are "Active" or "Inactive"
- Expiry Date This tells you when your subscription would expire
- Is Trial This indicates that account is in Trial Demo mode
- Active Connection This informs you of the number of active connections to account
- Created at This tells you the date your account was created.
- Max Connection This shows the maximum number of connections your account is allowed to run simultaneously.

ACCOUNT INFO

Username: Clear TV

Account Status: Active

Expiry Date: October 21, 2021

Is Trial: NO

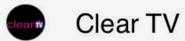
Active Connections: 0

Created At: August 18, 2021

Max Connections:

BACK

LOGOUT





App installed.